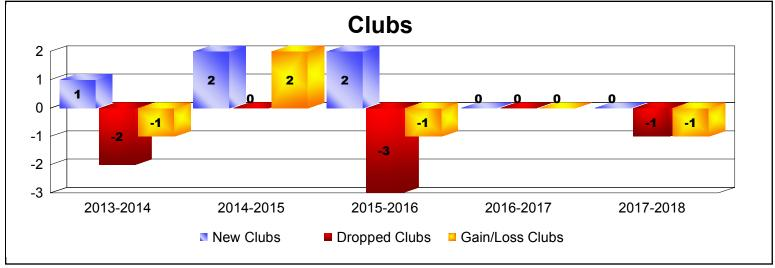
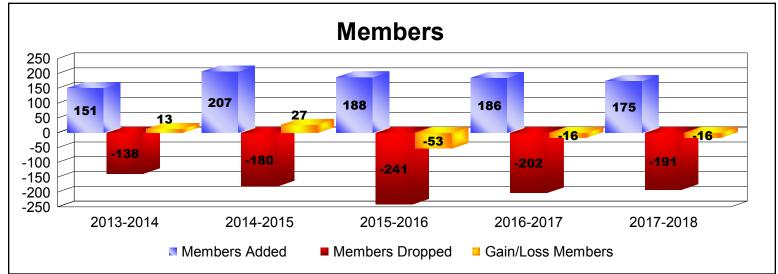
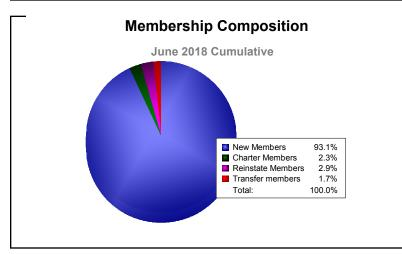
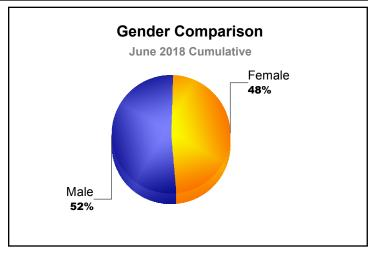
District 20 R2 As of June 2018 Cumulative

Year	New Clubs	Dropped Clubs	Gain/ Loss Clubs	New Members	Charter Members	Reinstate Members	Transfer Members	Total Member Added	Total Members Dropped	Gain/ Loss Members
2013-2014	1	-2	-1	101	34	15	1	151	-138	13
2014-2015	2	0	2	153	53	1	0	207	-180	27
2015-2016	2	-3	-1	103	75	6	4	188	-241	-53
2016-2017	0	0	0	180	4	2	0	186	-202	-16
2017-2018	0	-1	-1	163	4	5	3	175	-191	-16
Average	1	-1	0	140	34	6	2	181	-190	-9









MBR0065 Page 1 of 1 8/27/2018 9:27:12AM